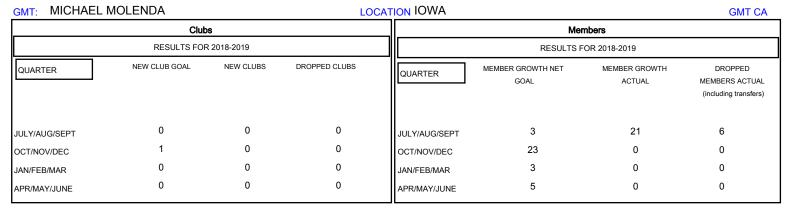
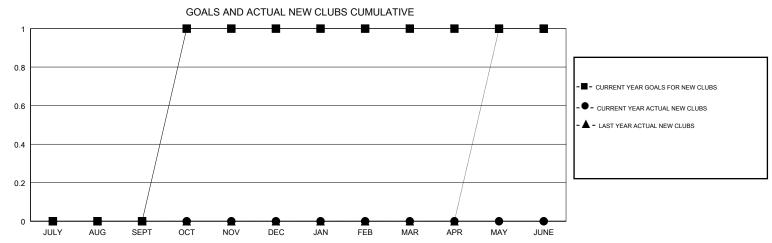


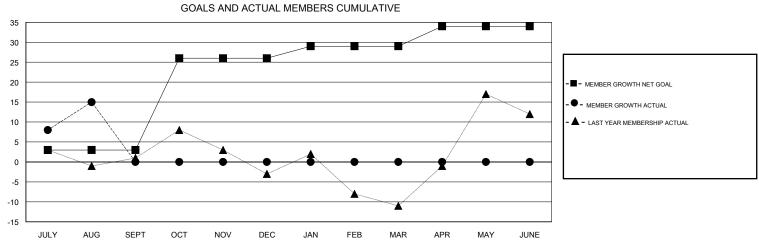
MONTHLY MEMBERSHIP PROGRESS REPORT

District 9 EC

Results as of: 08/31/2018







| DROPPED CLUBS: 0 DROPPED MEMBERS | | 10 CLUBS OF 45 ADDED 1 OR MORE NEW MEMBERS | GENDER DISTRIBUTION MALE 986 (71.24%) FEMALE 398 (28.76%) Women Percentage Fiscal Year Goal: 35% | |
|-----------------------------------|---|--|---|-----|
| DECEASED | 1 | CLICK HERE FOR CUMULATIVE MEMBERSHIP DATA | TOTAL FAMILY UNIT MEMBERS | 340 |
| CLUB CANCELLED | 0 | | | 172 |
| OTHER | 5 | | FAMILY MEMBERS PAYING HALF DUES | 172 |
| TOTAL | 6 | | | |